License Applications by Type			<b></b>		
, ,		Q1, FY 2023/24	Q2, FY 2023/24	Total FY 2023/24	Total FY 2022/23
Optometrist Exam	Received	45	65	110	316
	Approved	41	60	101	293
Optometrist License	Received	35	24	59	259
	Approved	45	26	71	417
Optometrist Renewal	Received	1380	1263	2643	5555
	Approved	1138	866	2004	3850
		Q1, FY 2023/24	Q2, FY 2023/24	Total FY 2023/24	Total FY 2022/23
Statement of Licensure License	Received	102	75	177	411
	Approved	102	74	176	382
Statement of Licensure Renewal	Received	241	205	446	1147
Charlette of Electronic Profilewal	Approved	173	104	277	546
		Q1, FY 2023/24	Q2, FY 2023/24	Total FY 2023/24	Total FY 2022/23
Fictitious Name Permit License	Received	37	30	67	151
Ficulious Name Permit License	Approved	38	32	70	207
Fictitious Name Permit Renewal	Received	8	1281	1289	1391
Ficulious Name Permit Renewal	Approved	8	933	941	958
		Q1, FY 2023/24	Q2, FY 2023/24	Total FY 2023/24	Total FY 2022/23
Registered Dispensing Ophthalmic Business License	Received	29	31	60	82
	Approved	38	43	81	51
Registered Dispensing Ophthalmic Busines Renewal	Received	190	253	443	737
	Approved	154	169	323	466
License Applications by Type					
License Applications by Type		Q1, FY 2023/24	Q2, FY 2023/24	Total FY 2023/24	Total FY 2022/23
Registered Spectacle Lens Dispenser License	Received	108	88	196	429
	Approved	125	104	229	398
Registered Spectacle Lens Dispenser Renewal	Received	552	631	1183	1670
	Approved	329	364	693	984
		Q1, FY 2023/24	Q2, FY 2023/24	Total FY 2023/24	Total FY 2022/23
Registered Contact Lens Dispenser License	Received	34	35	69	192
	Approved	46	47	93	172
Registered Contact Lens Dispenser Renewal	Received	179	212	391	837
	Approved	128	121	249	524
		Q1, FY 2023/24	Q2, FY 2023/24	Total FY 2023/24	Total FY 2022/23
	Received	1	0	1	3
Name and the American area of the alicenses		0	0	0	7
Nonresident Ophthalmic Lens Seller License	Approved	0			
·	Approved Received	0	3	3	
Nonresident Ophthalmic Lens Seller License  Nonresident Ophthalmic Lens Seller Renewal	• • •		-		12
·	Received	0	3	3	12 7
Nonresident Ophthalmic Lens Seller Renewal	Received	0	3 2	3 2	12 7 Total FY 2022/23
·	Received Approved	0 0 Q1, FY 2023/24	3 2 Q2, FY 2023/24	3 2 Total FY 2023/24	12 7 <b>Total FY 2022/23</b> 1527
Nonresident Ophthalmic Lens Seller Renewal	Received Approved Received	0 0 <b>Q1, FY 2023/24</b> 346	3 2 <b>Q2, FY 2023/24</b> 283	3 2 Total FY 2023/24 629	12 7 Total FY 2022/23

# License Population by Status as of December 31, 2023

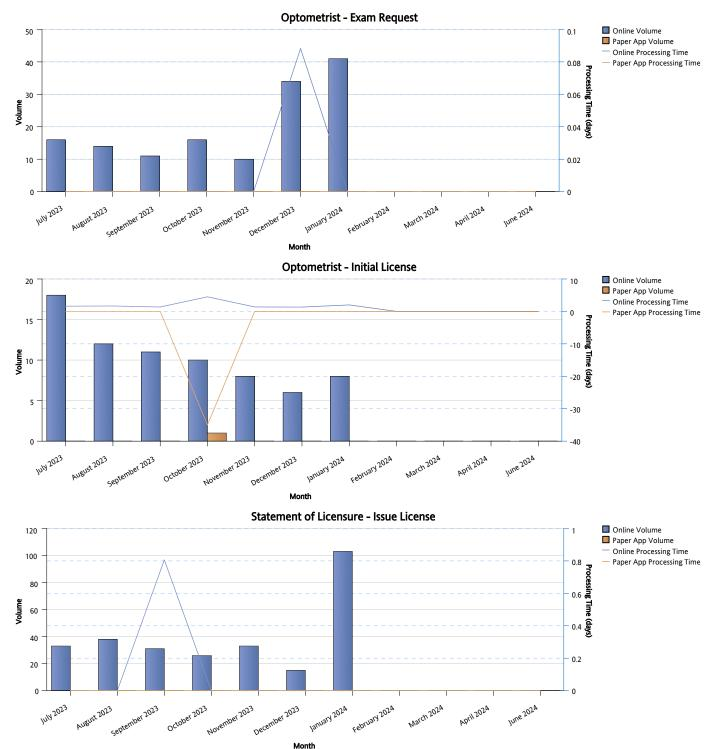
License Type	License Status	Total
Optometrist	Current	7,723
	Current-Inactive	343
	Military-Active	6
	Delinquent	690
	Retired	131
	Retired Volunteer	63
Т	8,956	
Otatamant of Licensum	Current	1,523
Statement of Licensure	Delinquent	766
Tota	2,289	
Fishitiana Nama Pamait	Current	1,559
Fictitious Name Permit	Delinquent	200
Tot	1,759	
Pagistavad Diananaina Onbthalmia Businessa	Current	1,187
Registered Dispensing Ophthalmic Businesses	Delinquent	138
Total Registered Dispensin	1,325	
Pagistared Spectacle Lans Dispensor	Current	3,269
Registered Spectacle Lens Dispenser	Delinquent	795
Total Registered	4,064	
Registered Contact Lens Dispenser	Current	1,332
Registered Contact Lens Dispenser	Delinquent	253
Total Registere	1,585	
Nonresident Ophthalmic Lens Seller	Current	21
Nomesident Ophthammic Lens Seller	Delinquent	4
Total Nonreside	25	
	Overall - Total	20,003

February 16, 2024



CALIFORNIA DEPARTMENT OF CONSUMER AFFAIRS BREEZE SYSTEM Licensing Application Volume and Processing Time Monthly Trend Fiscal Year 2024





February 16, 2024

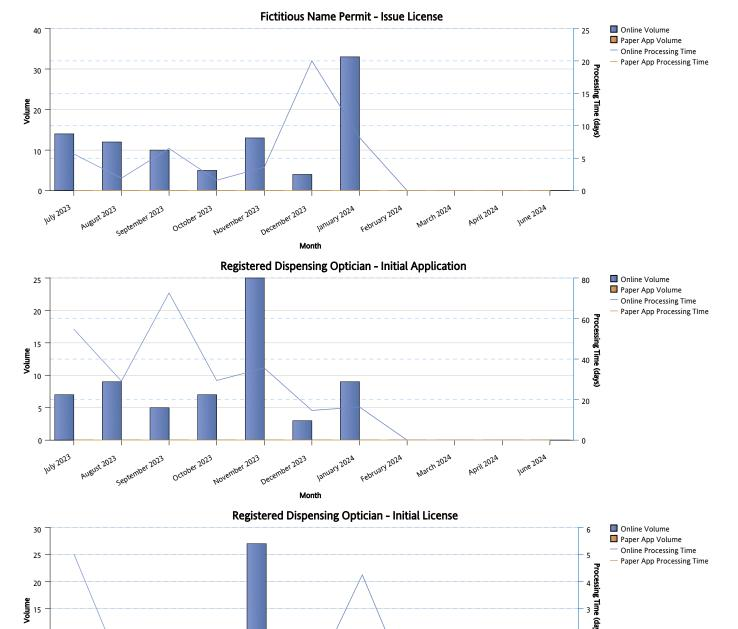


10

July 2023

CALIFORNIA DEPARTMENT OF CONSUMER AFFAIRS BREEZE SYSTEM Licensing Application Volume and Processing Time Monthly Trend Fiscal Year 2024





March 2024

April 2024

November 2023

October 2023

December 2023

January 2024

Month

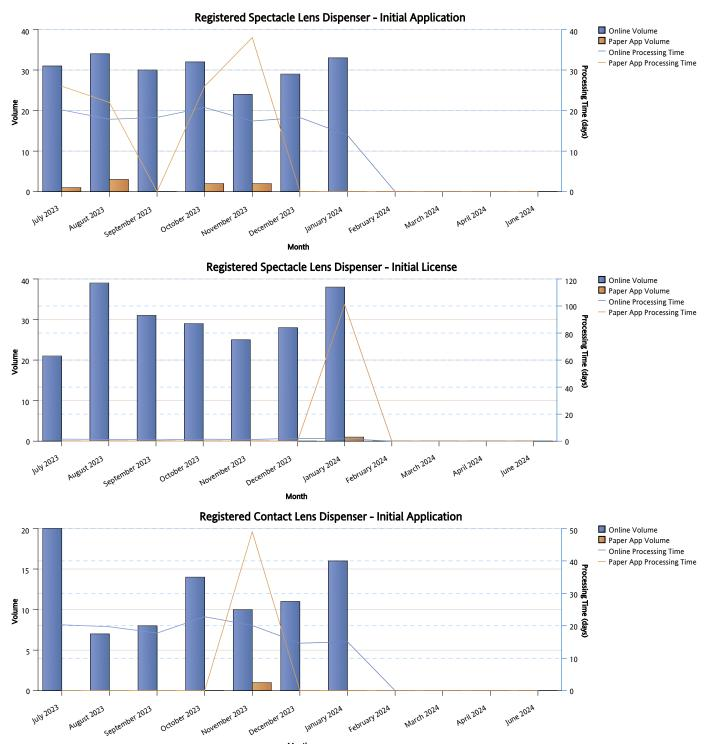
February 2024

February 16, 2024



CALIFORNIA DEPARTMENT OF CONSUMER AFFAIRS BREEZE SYSTEM Licensing Application Volume and Processing Time Monthly Trend Fiscal Year 2024





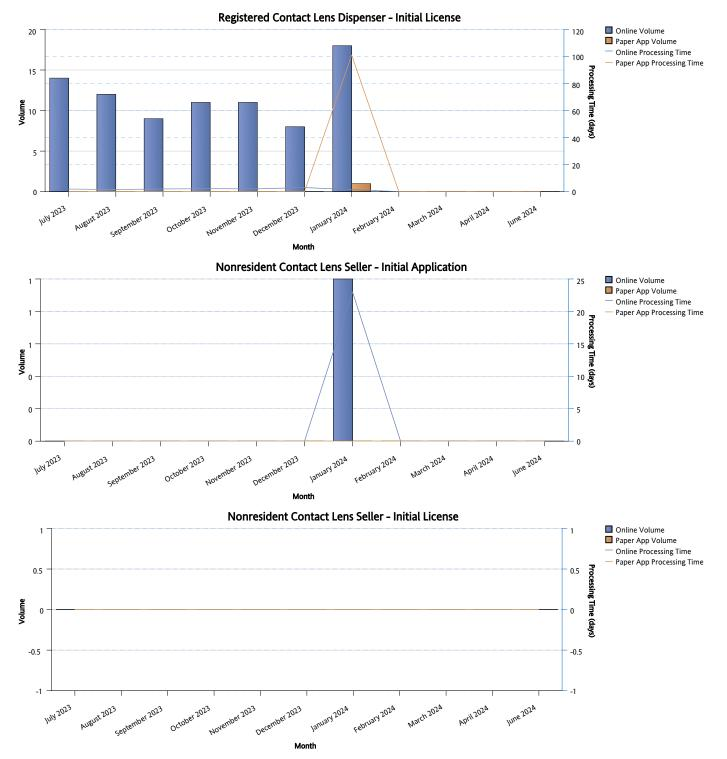
Month

February 16, 2024



CALIFORNIA DEPARTMENT OF CONSUMER AFFAIRS BREEZE SYSTEM Licensing Application Volume and Processing Time Monthly Trend Fiscal Year 2024





Q1

Q2

Quarter

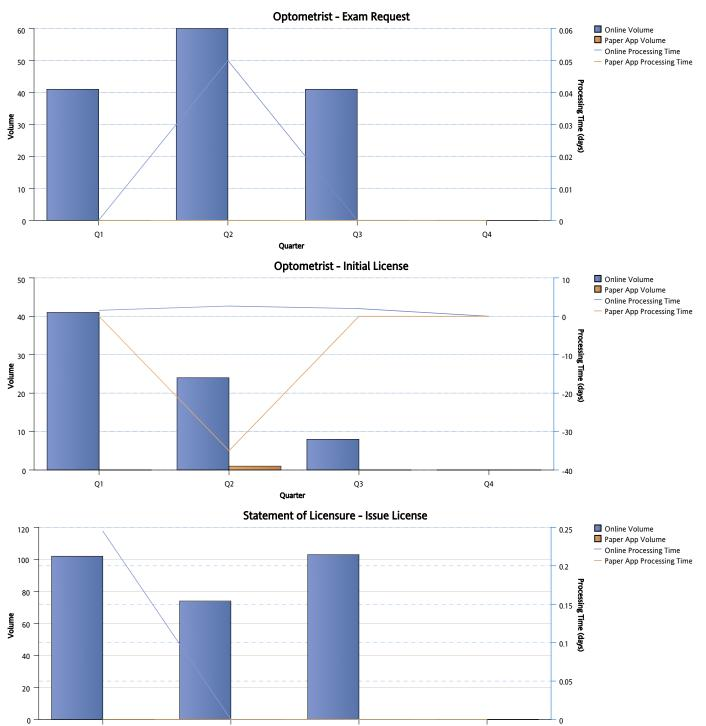
### California State Board of Optometry

February 16, 2024



CALIFORNIA DEPARTMENT OF CONSUMER AFFAIRS BREEZE SYSTEM Licensing Application Volume and Processing Time Quarterly Trend Fiscal Year 2024





Q3

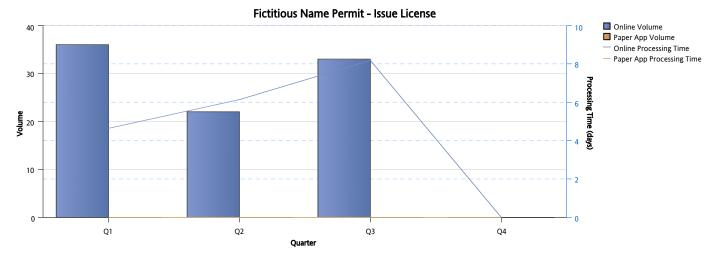
Q4

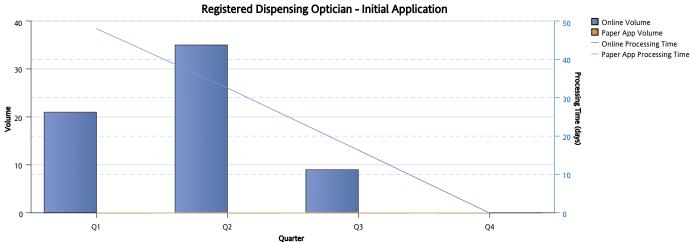
February 16, 2024

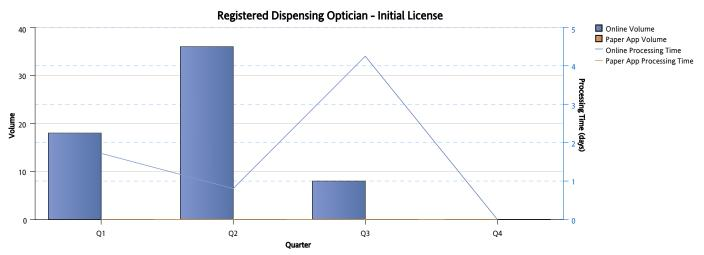


CALIFORNIA DEPARTMENT OF CONSUMER AFFAIRS BREEZE SYSTEM Licensing Application Volume and Processing Time Quarterly Trend Fiscal Year 2024







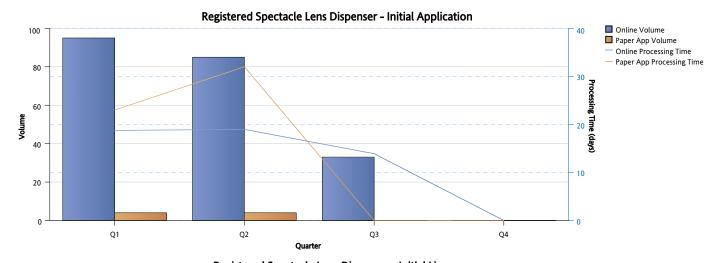


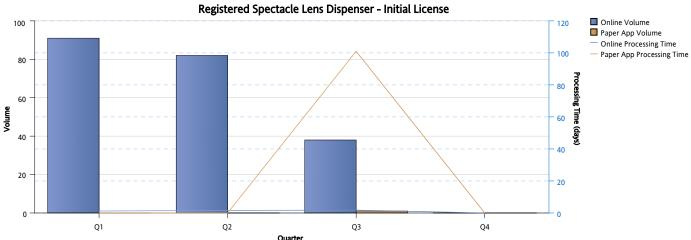
February 16, 2024

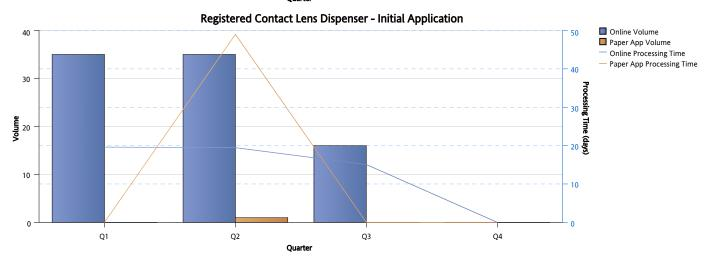


CALIFORNIA DEPARTMENT OF CONSUMER AFFAIRS BREEZE SYSTEM Licensing Application Volume and Processing Time Quarterly Trend Fiscal Year 2024









February 16, 2024



CALIFORNIA DEPARTMENT OF CONSUMER AFFAIRS BREEZE SYSTEM Licensing Application Volume and Processing Time Quarterly Trend Fiscal Year 2024



